

## CLASS XII RESULT 2021-22

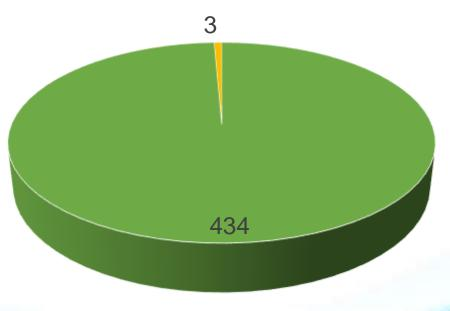


## INDIAN SCHOOL MUSCAT CLASS XII RESULT STATISTICS

| TOTAL NO. OF STUDENTS APPEARED | 437 |
|--------------------------------|-----|
| NO.OF STUDENTS PASSED          | 434 |
| NO.OF STUDENTS WITH            |     |
| COMPARTMENT                    | 0   |
| NO.OF STUDENTS FAILED          | 3   |
| NO.OF STUDENTS ABSENT          | 0   |



**CLASS XII RESULTS 2022** 



- NO.OF STUDENTS PASSED
- NO.OF STUDENTS WITH COMPARTMENT
- NO. OF STUDENTS FAILED
- NO.OF STUDENTS ABSENT



## INDIAN SCHOOL MUSCAT CLASS XII OVERALL RESULT STATISTICS

|        | NO.OF    |  |
|--------|----------|--|
| RANGE  | STUDENTS |  |
| 90-100 | 80       |  |
| 80-89  | 148      |  |
| 70-79  | 122      |  |
| 60-69  | 78       |  |
| 50-59  | 9        |  |



#### Over all Percentage distribution

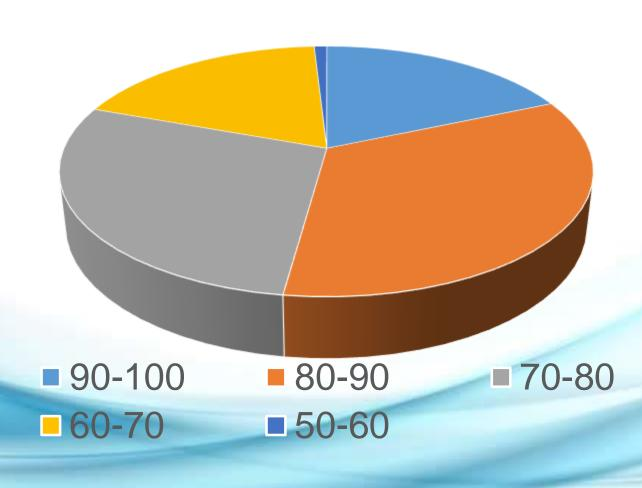
| Range    | Percentage |  |
|----------|------------|--|
| Above 90 | 18.53      |  |
| Above 80 | 52.17      |  |
| Above 70 | 80.54      |  |



### INDIAN SCHOOL MUSCAT CLASS XII OVERALL RESULT STATISTICS

| RANGE  | PERCENTAGE |
|--------|------------|
| 90-100 | 18.5       |
| 80-89  | 33.6       |
| 70-79  | 28.4       |
| 60-69  | 18.5       |
| 50-59  | 0.9        |





| PARTICULARS                       | NUMBER/    |
|-----------------------------------|------------|
|                                   | PERCENTAGE |
| Total number of Students Appeared | 437        |
| Total Number of Failures          | 3          |
| School Average                    | 80.3%      |



| School Average Humanities | 81%   |
|---------------------------|-------|
| School Average Science    | 79.2% |
| School Average Commerce   | 81.1% |



| Percentage of Students Aggregate marks above 90% | 18.53%        |
|--|---------------|
| Percentage of Students Aggregate marks above 80% | 52.17%        |
| Percentage of Students Aggregate marks above 75% | <b>67.51%</b> |
| Percentage of Students Aggregate marks above 70% | 80.54%        |



| Percentage of A1 in subjects Appeared (440/2185) | 20.1% |
|--|-------|
| Percentage of A1 & A2 in subjects Appeared       | 40.1% |
| (878/2185)                                       |       |



| Total Number of Centums                                       | 11   |
|---|------|
| TOTAL NUMBER OF Students A1 in ALL FIVE SUBJECTS              | 16   |
| TOTAL NUMBER OF students A1 in ALL FIVE SUBJECT in percentage | 3.6% |
| (16/437*100)  |      |



## CLASS XII STREAM WISE ANALYSIS



| RANGE  |            |                   |            |
|--------|------------|-------------------|------------|
| OF     | COMMERCE   | SCIENCE           | HUMANITIES |
| MARKS  | PERCENTAGE | <b>PERCENTAGE</b> | PERCENTAGE |
| 90-100 | 17.1%      | 21.37%            | 13.04%     |
| 80-89  | 39.64%     | 26.07%            | 45.65%     |
| 70-79  | 27.93%     | 28.63%            | 28.26%     |
| 60-69  | 14.41%     | 22.65%            | 13.04%     |



#### STREAM TOPPERS



# INDIAN SCHOOL MUSCAT SCIENCE STREAM TOPPERS FIRST POSITION (99%)



**TEJASSREE MOHANAKRISHNAN** 



**SCIENCE STREAM** 

TOPPERS SECOND POSITION (97%)



**KASHISH MITTAL** 



# INDIAN SCHOOL MUSCAT SCIENCE STREAM TOPPERS THIRD POSITION (96.6%)







**RIMAZ ALAM KHAN** 



## COMMERCE STREAM TOPPERS FIRST POSITION (96.8%)



SVETLANA RUTH D'SOUZA



# COMMERCE STREAM TOPPERS SECOND POSITION (96.4%)



NAISA SHETTY B.



# COMMERCE STREAM TOPPERS THIRD POSITION (96.2%)



**ANANYA SABHERWAL** 



# INDIAN SCHOOL MUSCAT HUMANITIES STREAM TOPPERS FIRST POSITION (97.4%)



**SHARLOTTE CARVALHO** 



# INDIAN SCHOOL MUSCAT HUMANITIES STREAM TOPPERS SECOND POSITION (96.4%)



**AARON ARTHUR MENEZES** 



# INDIAN SCHOOL MUSCAT HUMANITIES STREAM TOPPERS THIRD POSITION (95.2%)



**ADITI SHEKAR** 



### SUBJECT TOPPERS





**TEJASSREE MOHANAKRISHNAN** 

PHYSICS 100





RIMAZ ALAM KHAN

CHEMISTRY

100





**TEJASSREE MOHANAKRISHNAN** 

BIOLOGY 100





**ARYAN HRISHIKESH NAIR** 

MATHEMATICS 100





PRIYANKA AKILAN



**SUMAIRAA KHAN** 

COMPUTER SCIENCE 100





**NAISA SHETTY** 

ACCOUNTANCY 100





**NAISA SHETTY** 

BUSINESS STUDIES
100





**AKHILA LAKSHMINARASIMHAN** 



**ADITI SHEKAR** 

PSYCHOLOGY 100





ITHI ARUNKUMAR

ENTREPRENEURSHIP

100





**NAISA SHETTY** 

ECONOMICS 99





DIYA SUSAN VARGHESE
SOCIOLOGY
99





**MUHAMMAD TAWFEEQ MISAFANAN KAMIL** 



**NEKHA SUDHEER** 

ENGINEERING GRAPHICS
99





**SHARLOTTE CARVALHO** 



**MEGHANA RAMESH** 

PAINTING 99





SHARLOTTE CARVALHO



TARUNPREET KAUR



**FATHIMA AMRA** 

MARKETING 99





**AAHIL AKTHAR AHMED** 

BUSINESS ADMINISTRATION
99






**ANANYA SABHERWAL** 

INFORMATION TECHNOLOGY
99





HAMID IQBAL



MICHELLE ELLEN JOSEPH 24.09.2020 MICHELLE ELLEN JOSEPH

ENGLISH 98



PRIYANKA HIREN GAGVANI





VAISHALI SIVAKUMAR
VAISHALI SIVAKUMAR

APPLIED MATHEMATICS
94





**DEVIKA PRADEEPAN** 

INFORMATICS PRACTICES
94





JUNAID SAYED

PHYSICAL EDUCATION
91



SCHOOLAVERAGE: 80.3%

SCHOOL AVERAGE GRADE:



## INDIAN SCHOOL MUSCAT OVERALL GRADES

| GRADE      | PERCENTAGE |
|------------|------------|
| <b>A</b> 1 | 20.1       |
| A2         | 20.0       |
| <b>B</b> 1 | 16.0       |
| B2         | 13.2       |
| C1         | 9.9        |
| C2         | 9.9        |
| D1         | 6.7        |
| D2         | 2.8        |



| SUBJECT NAME          | AVERAGE GRADE | AVERAGE SCORE (%) |
|-----------------------|---------------|-------------------|
| ENGG. GRAPHICS        | <b>B2</b>     | 91.72             |
| SOCIOLOGY             | <b>A2</b>     | 81.21             |
| MARKETING             | <b>B</b> 1    | 89.15             |
| ENGLISH CORE          | <b>B</b> 1    | 85.8              |
| INFORMATICS PRACTICES | B2            | 84.06             |
| COMPUTER SCIENCE      | B1            | 85.40             |



| SUBJECT NAME            | AVERAGE<br>GRADE | AVERAGE SCORE (%) |
|-------------------------|------------------|-------------------|
| INFORMATION TECHNOLOGY  | A2               | 78.4              |
| BUSINESS ADMINISTRATION | B2               | 86.52             |
| BIOLOGY                 | B1               | 79.91             |
| CHEMISTRY               | B1               | 76.48             |
| PHYSICS                 | B1               | 75.57             |
| PAINTING                | B1               | 94                |

## THOLED TO ENLIGHTH

### INDIAN SCHOOL MUSCAT

| SUBJECT NAME        | AVERAGE<br>GRADE | AVERAGE SCORE (%) |
|---------------------|------------------|-------------------|
| MATHEMATICS         | B2               | 70.06             |
| BUSINESS STUDIES    | B1               | 82.49             |
| PSYCHOLOGY          | C2               | 74.24             |
| ECONOMICS           | B1               | 77.21             |
| ENTREPRENEURSHIP    | B2               | 85.73             |
| ACCOUNTANCY         | B2               | 73.53             |
| APPLIED MATHEMATICS | B2               | 72.48             |
| PHYSICAL EDUCATION  | A2               | 90.50             |



| SUBJECT NAME            | %AGE OF A1 |
|-------------------------|------------|
| SOCIOLOGY               | 20.58      |
| PAINTING                | 37.9       |
| INFORMATION TECHNOLOGY  | 24.2       |
| BUSINESS ADMINISTRATION | 12         |



| SUBJECT NAME          | %AGE OF A1 |
|-----------------------|------------|
| INFORMATICS PRACTICES | 5.5        |
| ACCOUNTANCY           | 20.7       |
| MARKETING             | 19.7       |
| ECONOMICS             | 28         |
| MATHEMATICS           | 20.8       |



| SUBJECT NAME  | %AGE OF A1 |  |  |
|---------------|------------|--|--|
| CHEMISTRY     | 20         |  |  |
| PHYSICS       | 17.5       |  |  |
| ENG. GRAPHICS | 13.9       |  |  |
| ENGLISH CORE  | 27.7       |  |  |
| PSYCHOLOGY    | 4.4        |  |  |



| SUBJECT NAME        | %AGE OF A1 |
|---------------------|------------|
| BIOLOGY             | 13.5       |
| ENTREPRENEURSHIP    | 21.6       |
| COMPUTER SCIENCE    | 17.2       |
| BUSINESS STUDIES    | 19.8       |
| PHYSICAL EDUCATION  | 0          |
| APPLIED MATHEMATICS | 8.6        |

#### LAST 4 YEARS RESULT ANALYSIS

| YEAR | NO. OF STUDENTS<br>APPERED | NO. OF STUDENTS PASSED | PASS % | NO. OF STUDENTS<br>FAILURES | FAIL % | NO. OF STUDENTS<br>COMPARTMENTS | COMPARTMENT % |  |
|------|----------------------------|------------------------|--------|-----------------------------|--------|---------------------------------|---------------|--|
| 2019 | 436                        | 431                    | 99     | 2                           | 0.5    | 3                               | 0.7           |  |
| 2020 | 407                        | 399                    | 98     | 0                           | 0      | 8                               | 1.97          |  |
| 2021 | 407                        | 407                    | 100    | 0                           | 0      | 0                               | 0             |  |
| 2022 | 437                        | 434                    | 99.3   | 3                           | 0.7    | 0                               | 0             |  |

#### LAST 4 YEARS RESULT COMPARISON





# THANKYOU